60cm Integrated Rangehood



FEATURES

Aluminium filters, Push button controls, 1000m³/hr extraction, White painted finish Three speed settings, 2 × LED lights

Congratulations on your new InAlto 60cm Integrated Rangehood!

INSTALLATION

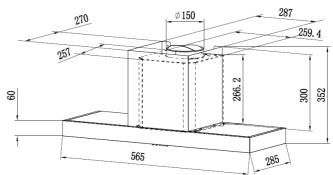
Please refer to the dimensions of your rangehood shown in the diagram below.

When positioning the rangehood for installation and use, we advise that the rangehood is mounted at a height of between 600–800mm above the cooking surface for safety and performance of your rangehood.

Gas cooktops must have a minimum of height of 650mm from the burner to the underside of the rangehood.

Electric cooktops must have a minimum height of 600mm from the cooktop surface to the underside of the rangehood.

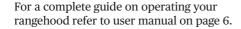
For a complete guide, refer to the user manual pages 5, 7–9.

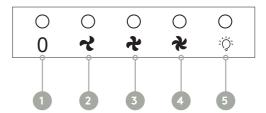


THE CONTROLS

Your Integrated Rangehood Controls

- 1 Stop
- 2 Low Fan Speed
- 3 Medium Fan Speed
- 4 High Fan Speed
- 5 Light





DETAILS

Product Size (W, D, H): 565mm × 285mm × 352mm

SUPPORT

Telephone: 1300 11 4357

Email: support@residentiagroup.com.au